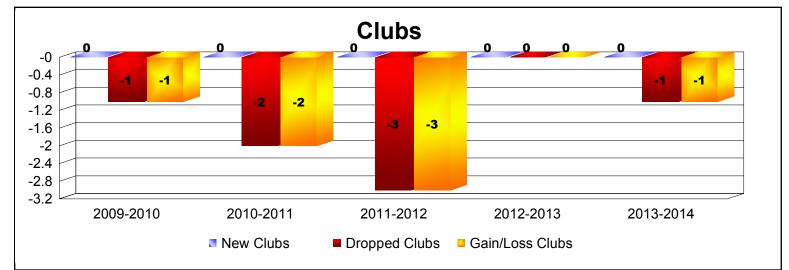
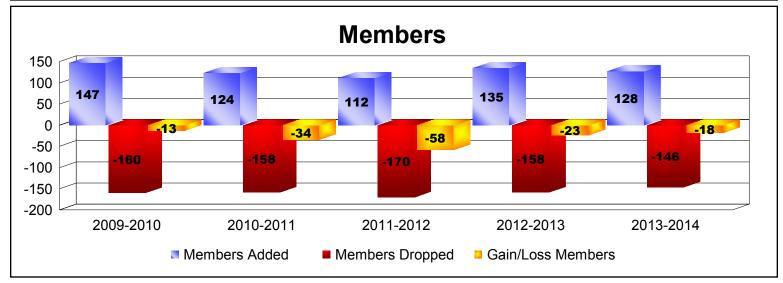
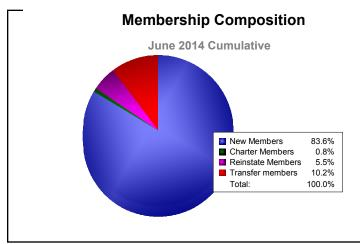
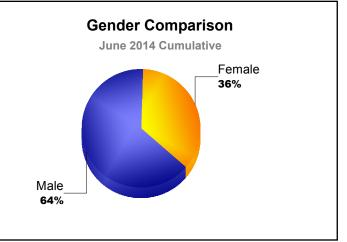
District A 5 ONTARIO

Year	New Clubs	Dropped Clubs	Gain/ Loss Clubs	New Members	Charter Members	Reinstate Members	Transfer Members	Total Member Added	Total Members Dropped	Gain/ Loss Members
2009-2010	0	-1	-1	120	0	6	21	147	-160	-13
2010-2011	0	-2	-2	103	0	6	15	124	-158	-34
2011-2012	0	-3	-3	92	0	6	14	112	-170	-58
2012-2013	0	0	0	109	0	12	14	135	-158	-23
2013-2014	0	-1	-1	107	1	7	13	128	-146	-18
Average	0	-1	-1	106	0	7	15	129	-158	-29









District A 5 QUEBEC

